

Welcome to Our Presentation

Today's Presenter:
Scott Farmerie
Inside Account Manager
sfarmerie@AgileFleet.com
Sales@AgileFleet.com
571-498-7555 x505





Today's agenda

- Welcome
- Overview of Fleet Technologies
- Managing Drivers & Vehicles
- Motor Pool & Car Sharing
- Other Fleet Solutions
 - Maintenance

- o Fuel
- o GPS
- Reporting & Analytics
- Fleet Savings
- Success Stories

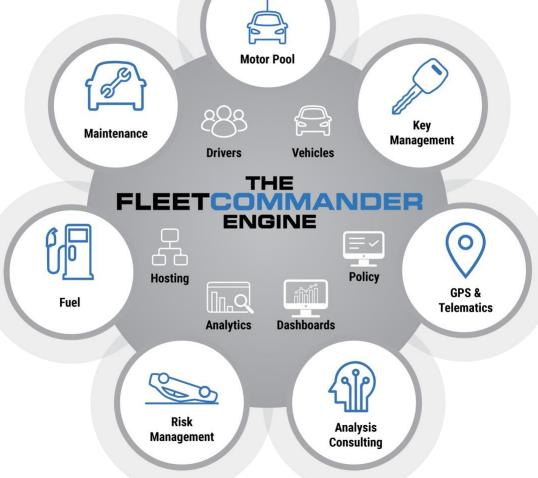


Fleet Technologies

F FLEETCOMMANDER

- Core Product Engine
 - O Drivers & Vehicle Management
 - O Hosting
 - Analytics & Reports
 - o Dashboards
 - o Policy
- Optional Modules
 - o Motor Pool & Keys

- o Maintenance
- o Fuel
- o Risk
- o GPS





Chances are, we have helped someone like you!



Government





Kentucky.gov





















Healthcare & Social Services





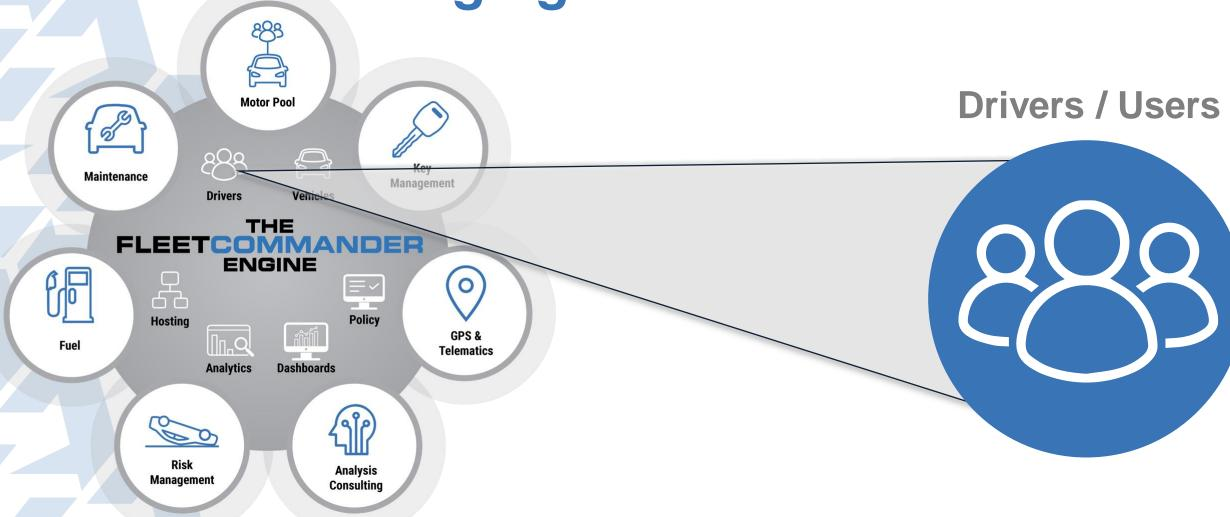


01.

Using Technology to Manage Drivers & Other Users



Managing Drivers / Users



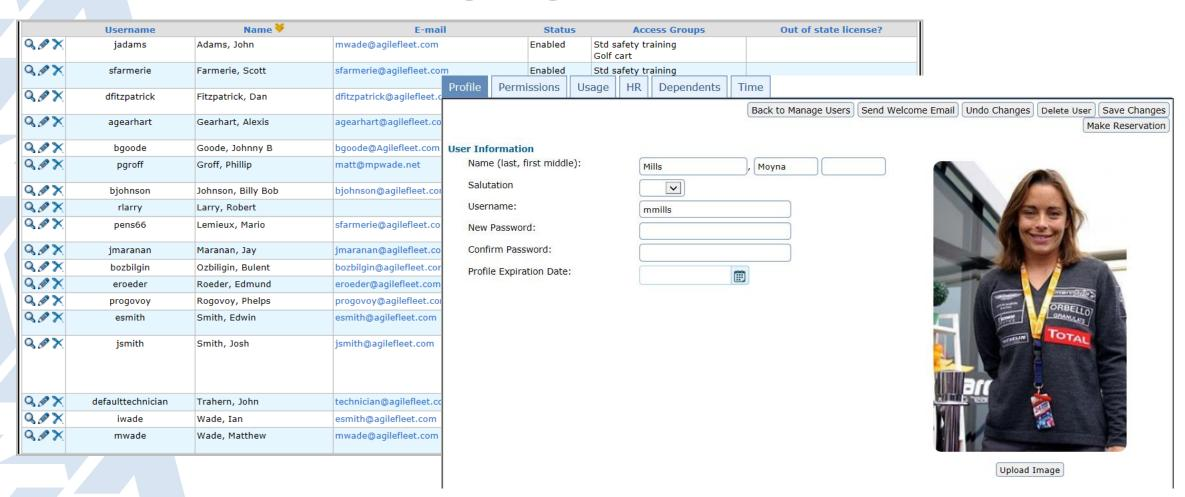




- All your driver and fleet staff information combined in one location, including:
 - Standard, demographic data (e.g., name, contact info)
 - O Policy acceptance, certifications, training, etc.
 - Vehicle access permissions and/or restrictions
 - Default billing and charge-back info
- Eliminating or reducing paper
- Standardizing data across the enterprise for queries & reports
- Automatically communicating and enforcing fleet policy consistently
- Having accountability for use of vehicles
- Enabling self-service for fleet tasks by fleet drivers
- Easily communicating with affected drivers on fleet-related matters



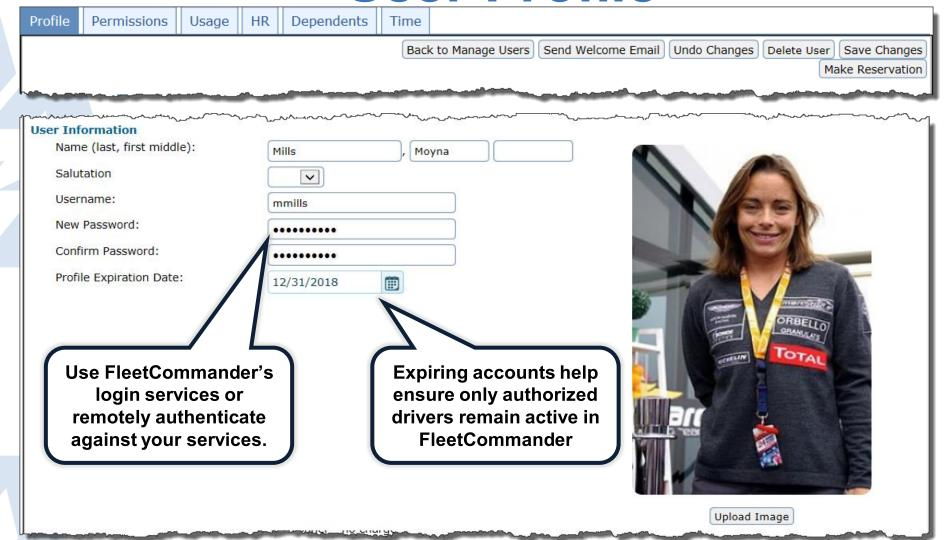
Managing Driver / Users



We'll import your driver information using data import templates



User Profile





Users – Access Groups

	Profile	Permissions	Usage	HR	Dependents	Time								
	Back to Manage Users Send Welcome Email Undo Changes Delete User Save Changes Make Reservation													
	Access I	nformation	. 10000	·		_								
	Acces	ss Groups:		•	Std safety traini	ing								
					Golf cart									
					☐ 12-psgr van training									
4				~	CDL									
] Emergency Svc	S								
,							Select All Deselect All							
	Usag	e Types:		~	Daily Rental									
					Maintenance									
				~	External Rental									
☐ Long term lease														
				- C			Select All Deselect All							

Other examples: Safety course, EMS, Hazmat, Off-Road, Handicap Accessible, Assigned vehicle, CDL, "Bad Drivers"



Users – Usage Types

	Profile	Permissions	s Usage	e HR	Dependents	Time							
						Bac	k to Manage Users Send Welcome Email Undo Changes Delete User Save Changes						
4							Make Reservation						
ı	-												
1	٣٠٠,		~~~~~~										
		nformation	_										
	Acces	ss Groups:			Std safety train	ing							
					Golf cart								
	☐ 12-psgr van training												
		▼ CDL											
	☐ Emergency Svcs												
		Select All Deselect All											
	Usag	e Types:			Daily Rental								
					Maintenance								
					External Rental								
					Loaner - no cha	rge							
	☐ Golf Cart												
	☐ Long term lease												
							Select All Deselect All						

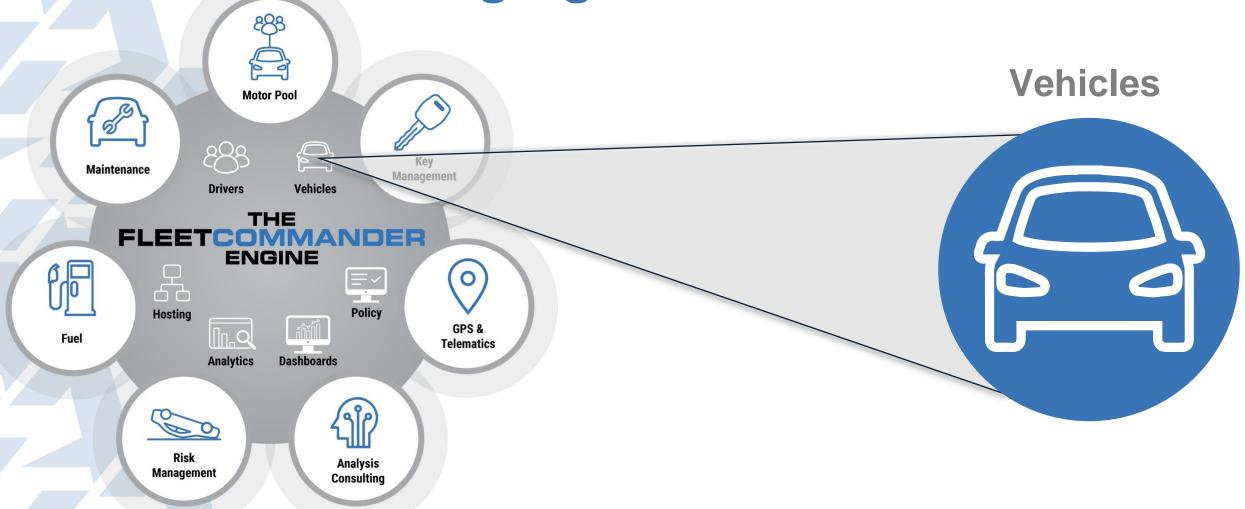


02.

Using Technology to Manage Vehicles



Managing Your Vehicles





Managing Your Vehicles

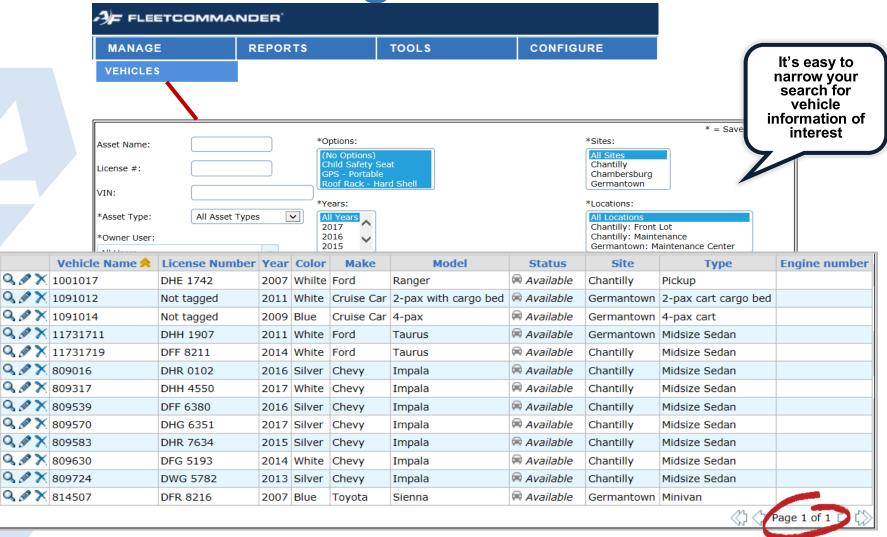
BENEFITS

- All your vehicle information in one location
- Standardization of data across the enterprise (variations at site-level)
- Establishing rules-of-use through system permissions
- Managing custody of vehicles through the life-cycle
- Having clear visibility of vehicle-related costs, e.g., maintenance and fuel
- Configuring telematics devices

- Collecting and storing odometer information
- Tracking vehicles as they enter and leave the fleet

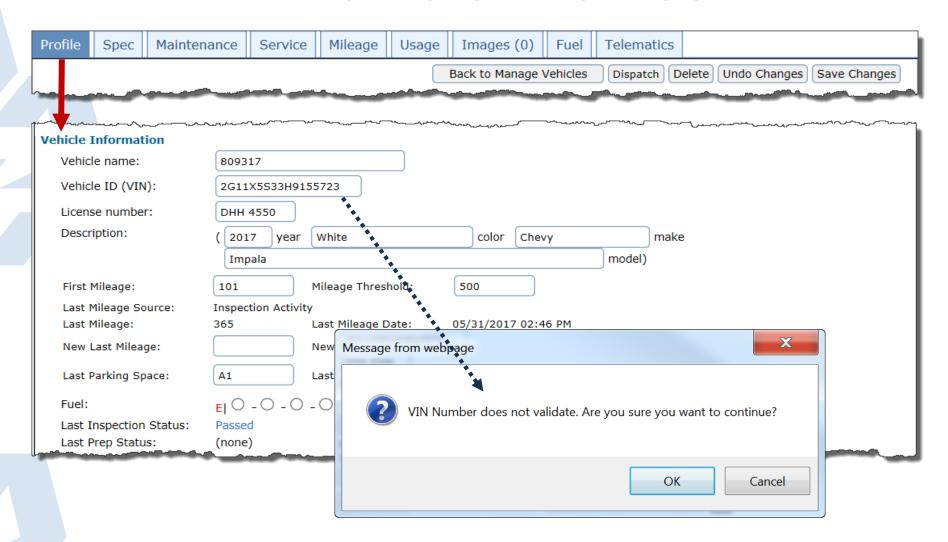


Accessing Vehicle Profiles





Vehicle Profiles





Vehicle – Access Groups

	Profile	Spec	Maintenance	Service	Mileage	Usage	Images (0)	Fuel	Telematic	5				
							Back to Manage \	/ehicles	Dispatch	Delete	Undo Changes	Save Changes		
L														
	Access Information													
	Status: Unavailable (vehicle cannot be assigned and is not available)													
	Acces	Access groups: ✓ Std safety training ☐ Golf cart ☐ 12-psgr van training ☐ CDL												
4	☐ Emergency Svcs													
		Select All Unselect All												
	Usage	Usage Types: ☑ Daily Rental ☑ Maintenance ☐ External Rental ☐ Loaner - no charge												
				Golf Cart	Long term I	ease	(-, , , , , ,							
И	Select All Unselect All													
	Site:		Cł	nantilly										
	Locati	Location: Front Lot												
	Type:	Type: Midsize Sedan												
Options: GPS - Portable Roof Rack - Hard Shell Child Safety Seat														
Clear Options														
	Maxin	num occu	pants: 4	(driver ar	nd passenger	rs)						_		

Other examples: Safety course, EMS, Hazmat, Off-Road, Handicap Accessible, Assigned vehicle, CDL, "Bad Drivers"



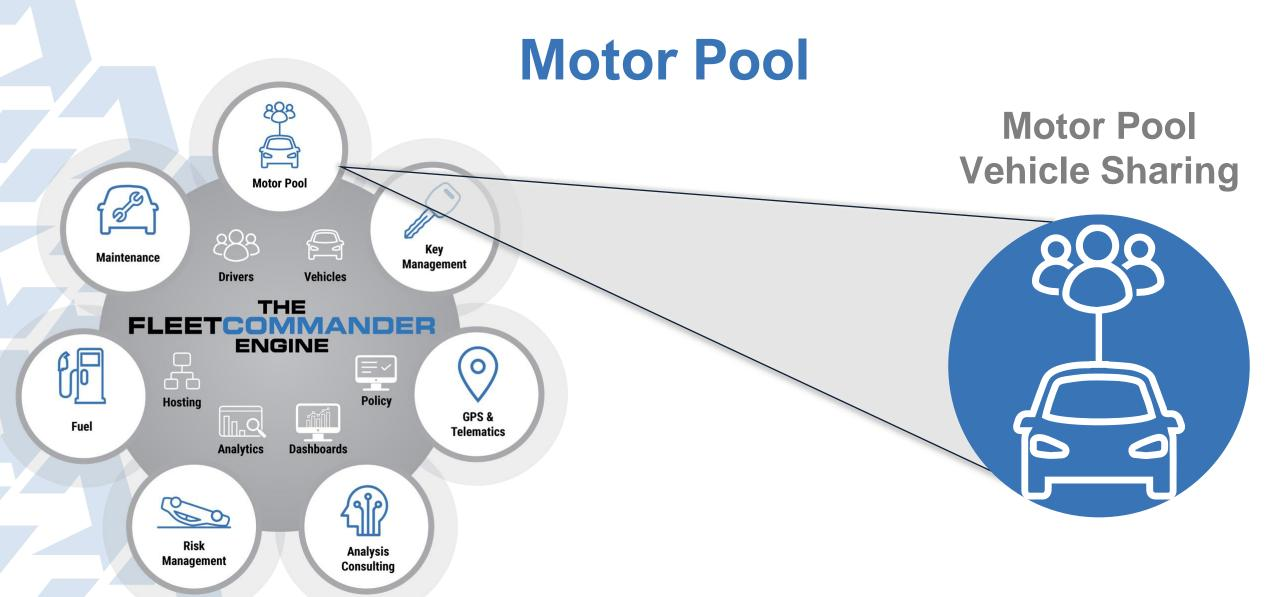
Vehicle – Usage Types

	Profile	Spec	Maintenance	Service	Mileage	Usage	Images (0)	Fuel	Telematics					
							Back to Manage \	/ehicles	Dispatch D	elete Undo Changes	Save Changes			
<u>ل</u> ما														
IT	Access Information													
	Access Information Status: Unavailable (vehicle cannot be assigned and is not available)													
	Access groups: States. Onavailable (verticle cannot be assigned and is not available) Access groups: States. Onavailable (verticle cannot be assigned and is not available) CDL													
				Emergency Svcs										
				Select All Unselect All										
	Usage Types: ☑ Daily Rental ☑ Maintenance ☐ External Rental ☐ Loaner - no charge													
		Golf Cart Long term lease												
							Select All	Unsele	ct All					
Site: Chantilly														
	Locat	ion:	Fron	Front Lot										
Type: Midsize Sedan														
	Options: GPS - Portable Roof Rack - Hard Shell Child Safety Seat													
	Clear Options													
	Maxir	num occu	pants: 4	(driver ar	nd passenger	rs)								



O3. Motor Pool







Motor Pool

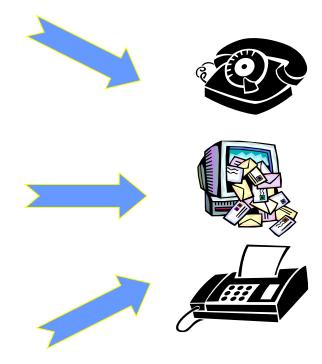
BENEFITS

- Reduce idle vehicles / Right-size metrics
- Can be managed remotely, eliminate or limit in-person contact via selfservice capability
- 100% vehicle accountability for contact tracing, can schedule buffers between reservations, access keys via no-attendant required keybox
- Optimize the composition of the fleet (classes)
- Communicate and enforce fleet policies
- Improve service & efficiency, reduce costs



The "Old Way"

Motor Pool







Home-built, or disparate, computer systems that require updating or repair





www.agilefleet.com

The "New Way"

Motor Pool









Vendor-built, vendor-supported fleet management information system with regular hardware and software technology refreshes.



Motor Pool

OVERVIEW

Schedule / **Dispatch Reporting and Billing Coordinate Use**

Policy communication & enforcement • Maintenance

Asset management • Driver management

Risk management • Fuel • Parts • Integration

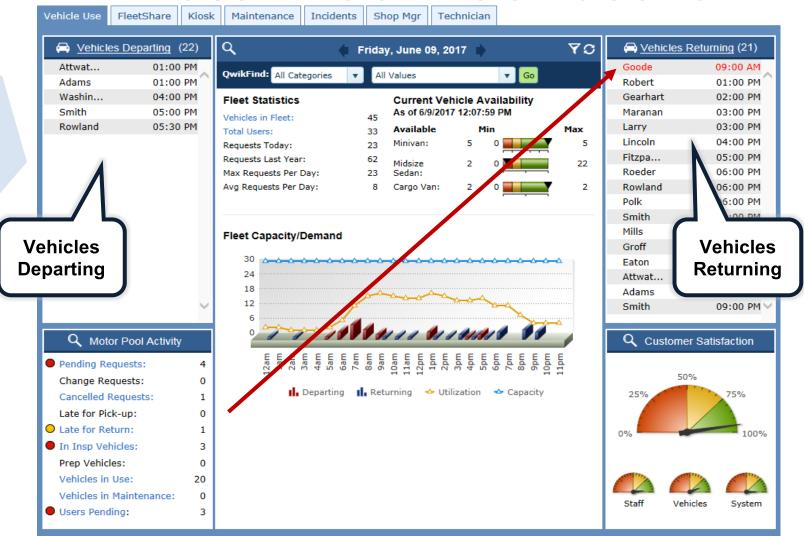


Motor Pool

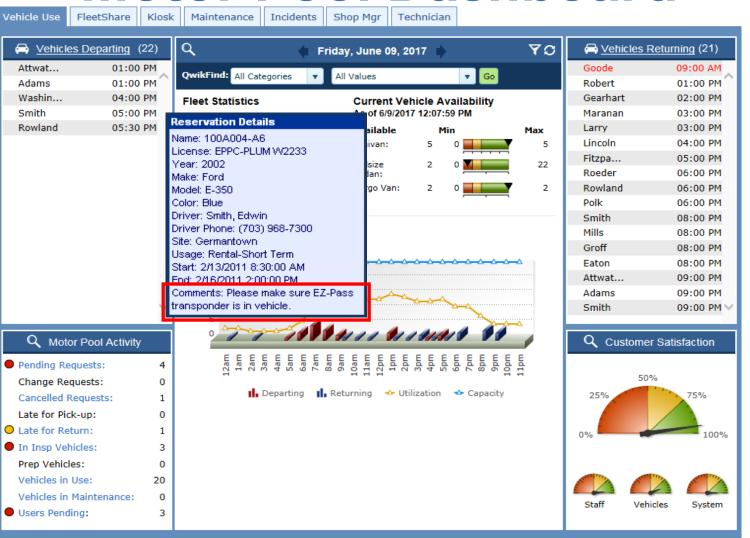


Reserving a vehicle is quick and easy!

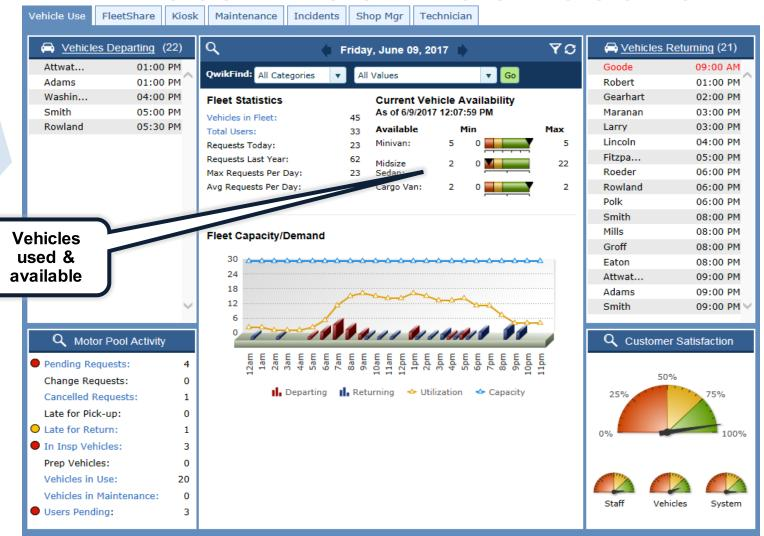








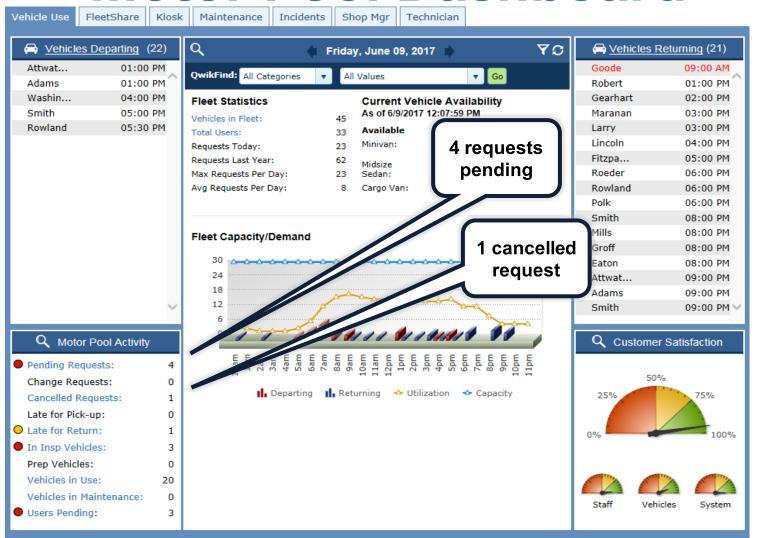




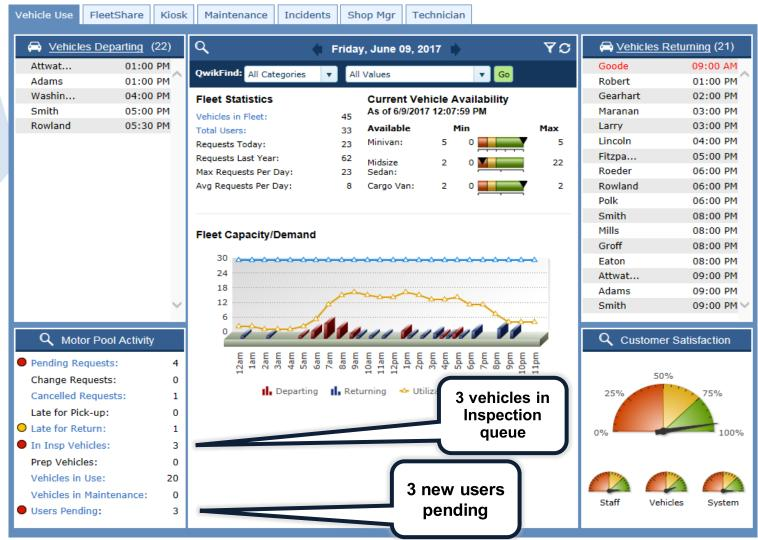




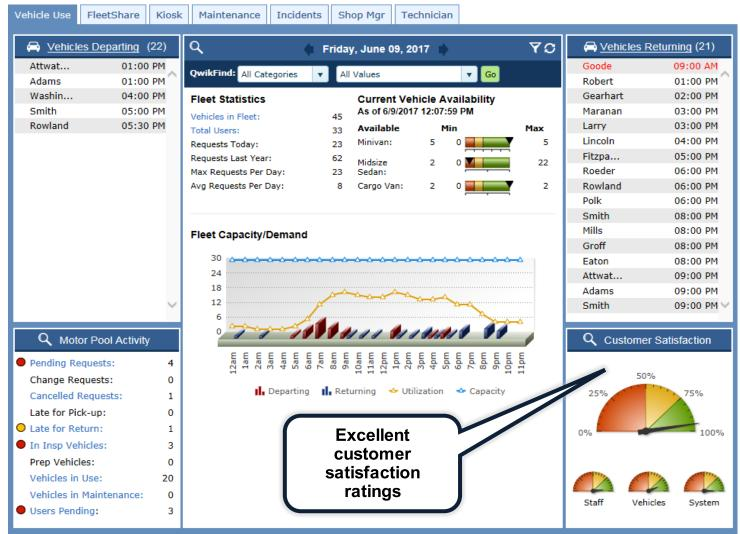






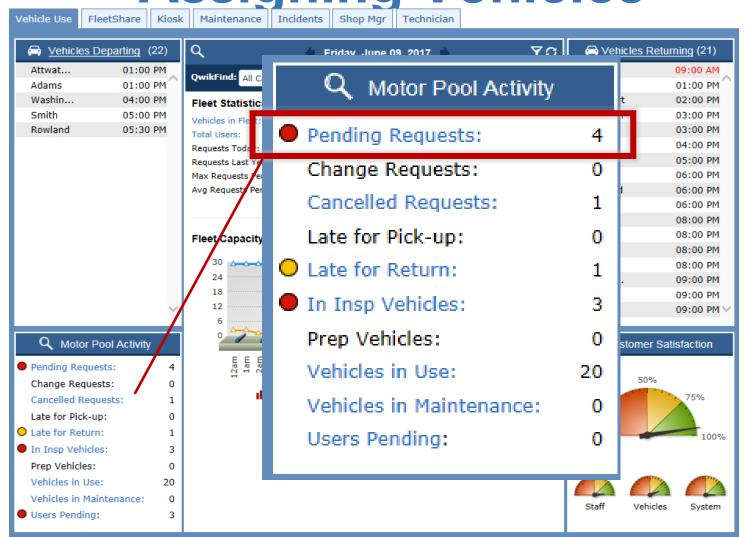






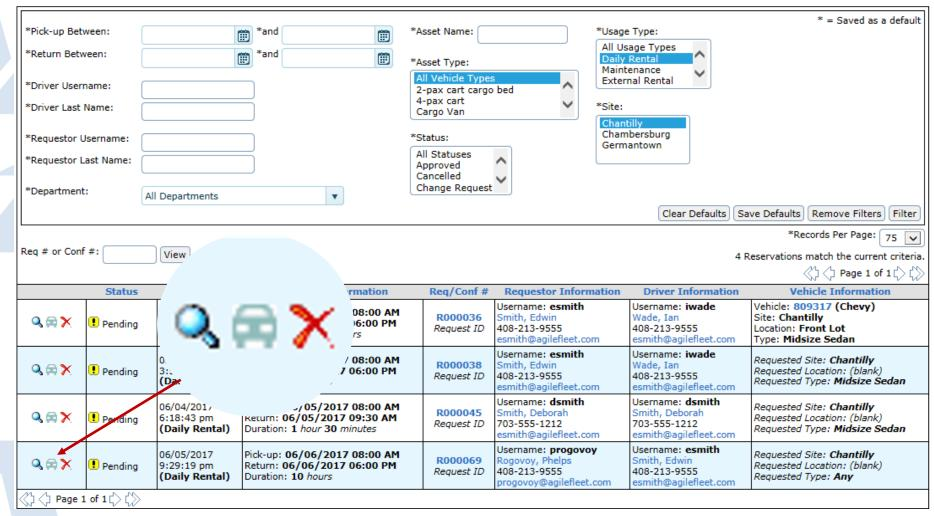


Assigning Vehicles





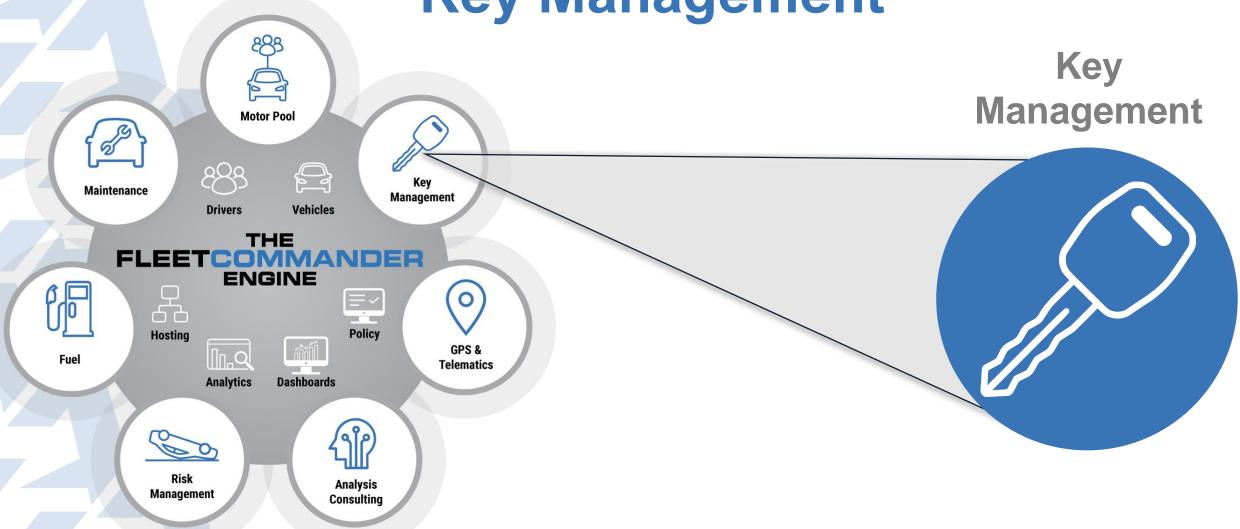
Reservations - Assignment





O4. Key Management







BENEFITS

- 24 x 7 secure, easy-to-use dispatch
- No staff required

info@agilefleet.com

- Accountability all keys are tracked
- Optimizes use of vehicles... you'll need fewer vehicles
- Last-minute requests via "Grab-n-Go"
- Configurable user interfaces
- Integration with card readers to make the process even faster





Our standard dispatching dashboard is a great help at staffed locations!





Automated, self-service kiosks secure keys and provide 24 x 7 unattended access






How it Works:


1. Make & Approve Reservation



- **Driver-initiated reservations**
- Administrator-initiated reservations
- Last minute, Grab-n-Go reservations




2. Pickup & Return Keys





Many form factors available – secure, indoors and out!















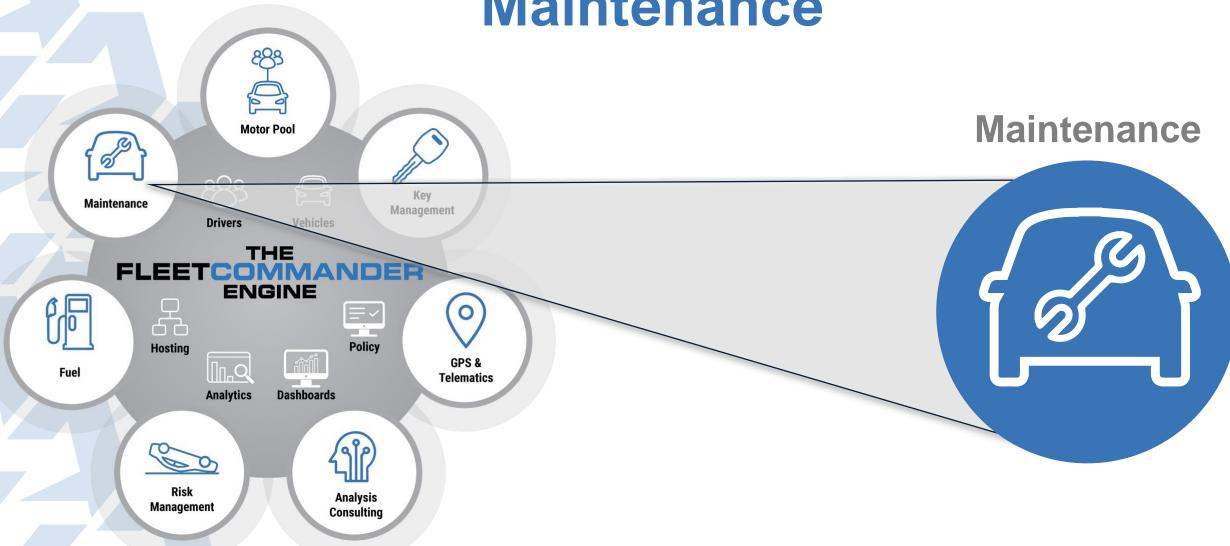




O5. Maintenance



Maintenance





Maintenance

BENEFITS

- Monitor, organize, and manage maintenance activities
- Track maintenance and operating costs
- Track technician direct and indirect time
- Improve efficiency
- Reduce asset downtime
- Extend useful life of assets



Maintenance

Core components of the maintenance function:



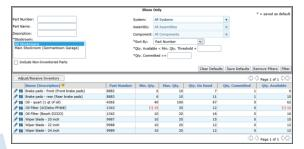




Maintenance Dashboard



Shop Manager & Technician Dashboards



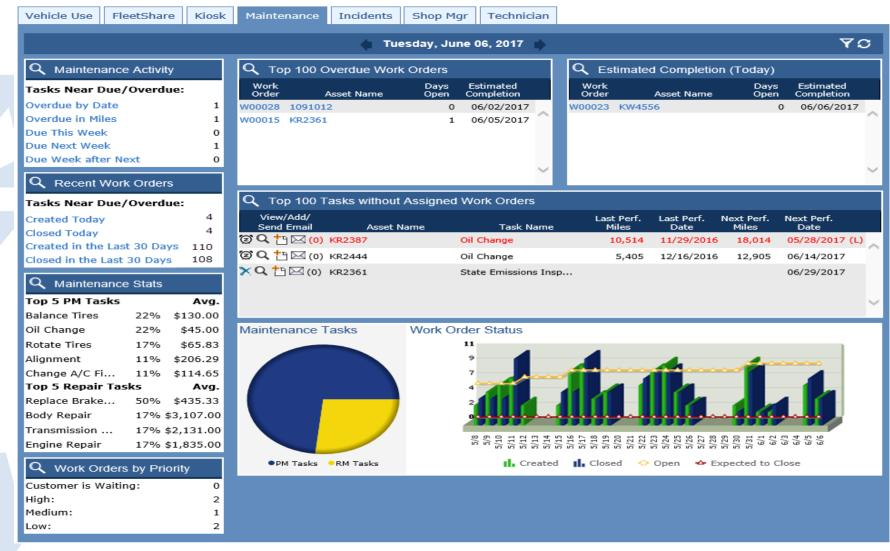
Parts Management



Reports & Interfaces



Main Dashboard

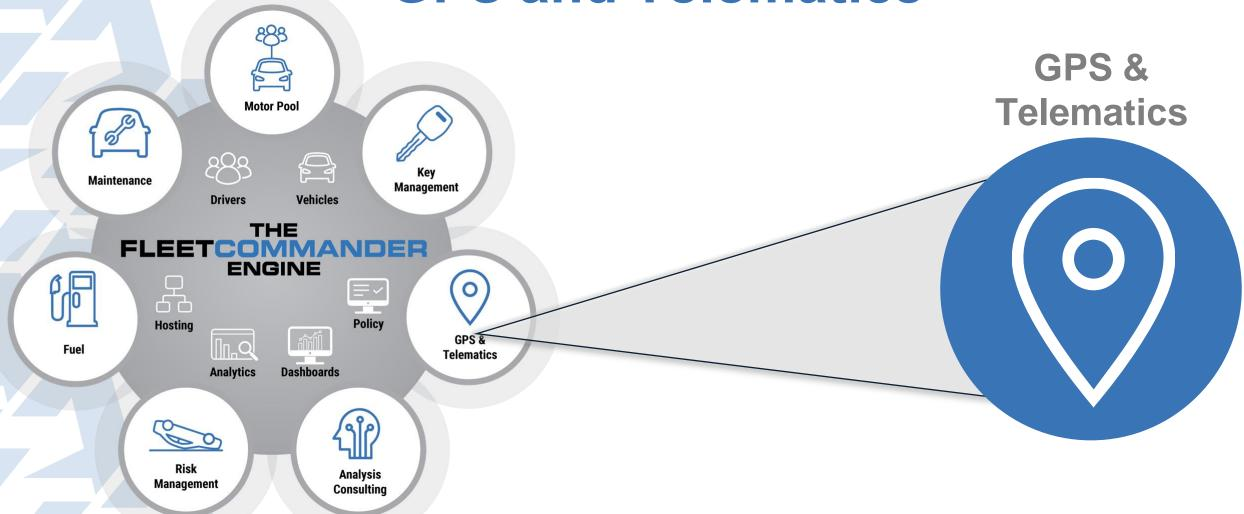




O6. **GPS and Telematics**



GPS and Telematics





info@agilefleet.com

GPS and Telematics

BENEFITS

- Provides odometer and trip information directly in to FleetCommander without introducing human error
- Ability to view location of vehicle at any time
- Ability to see breadcrumb detail of where the vehicle went
- Automated alerts if driver enters or leaves defined areas
- Track driver behavior including excessive speeding, acceleration, and idle time
- Gives granular visibility into the use of the vehicle



GPS and Telematics

Real-time integration provides the required trip data

Odometer data is shared within 18 seconds of turning the ignition off







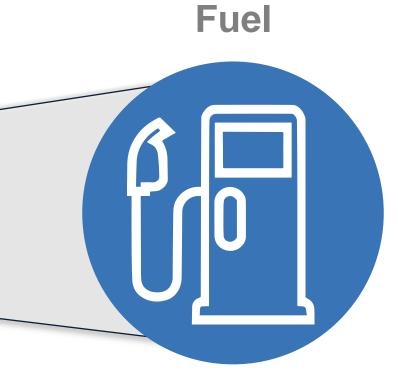


O7.
Fuel



Motor Pool 283 Key Management Maintenance **Drivers Vehicles** FLEETCOMMA ENGINE Hosting Policy Fuel **Telematics Analytics Dashboards** Risk Analysis Consulting Management

Fuel





www.agilefleet.com

info@agilefleet.com

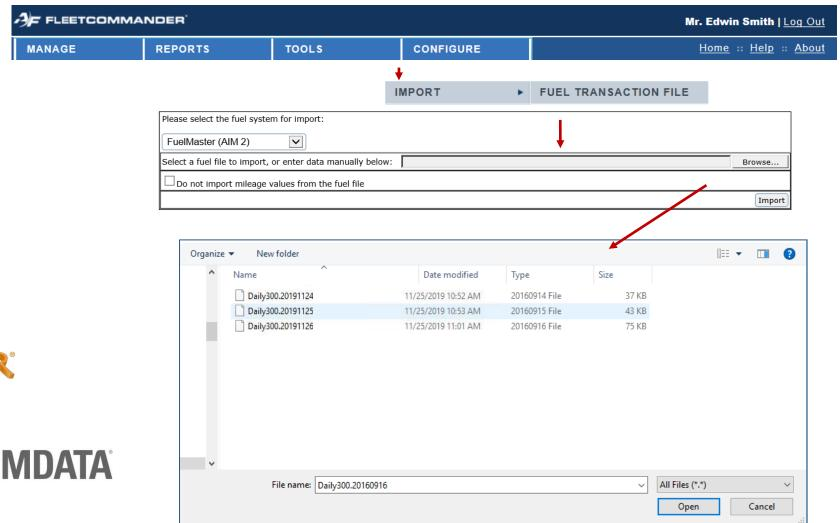
Fuel

BENEFITS

- Associate fuel transaction records with vehicle
- Track fuel expenses
- Run reports on fuel data
- Congregate different fuel vendor transactions into one repository
- Facilitate valuable calculations such as cost/mile for each vehicle



Fuel



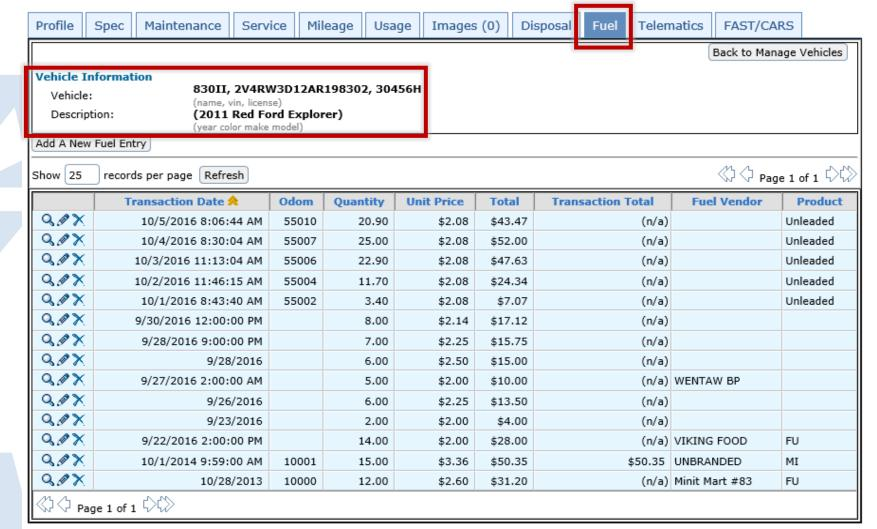








Fuel



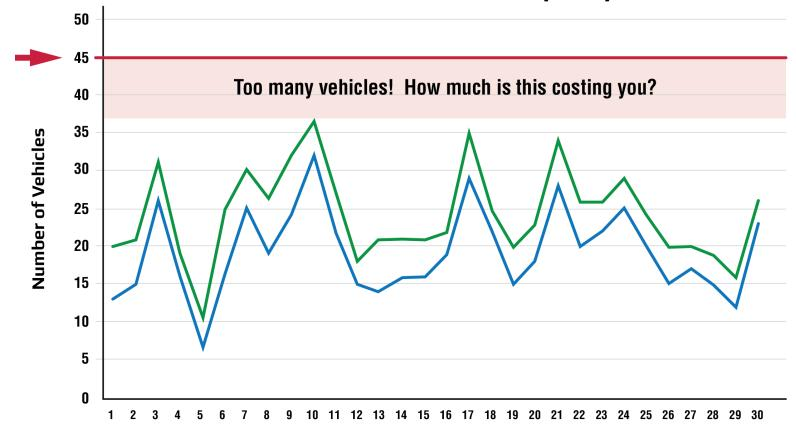


08. **Reports and Analytics**



No duplicate data entry is required to easily view fleet utilization. Identify unneeded vehicles and right-size your fleet.

Vehicle Demand Vs. Capacity



Number of Days



Data is automatically collected during the self-service motor pool.

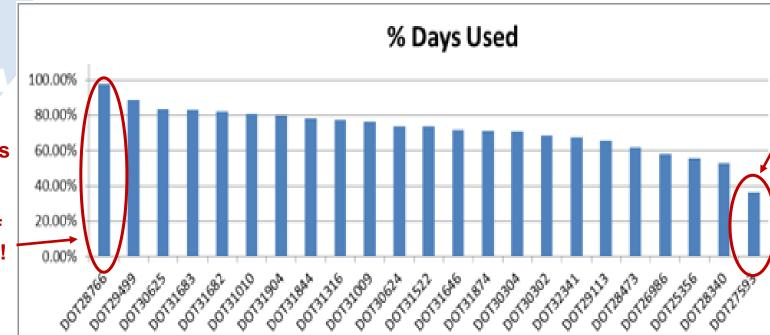
60+ reports & dashboards help present the data in an easy-to-understand format.

F FLEETCOMMANDER Mr. Edwin Smith Log Out													
MANAGE	REPORTS		TOOLS		CONFIGURE		<u> Home</u> :: <u>Help</u> :: <u>About</u>						
Utilization by Asset Report													
Day of Month	19	20	21	22	23	24	25	26					
	T	W	R	F	S	S	M	T	Average				
Hybrid	100	100	100	67	67	67	100	100	87.5				
Subcompact	64	50	36	43	43	43	57	64	50				
Midsize/Standard	67	68	64	64	57	55	67	68	63.73				
7 person Mini Van	59	59	59	54	51	51	49	51	53 96				
8 Person Pass Van	22	28	39	39	33	28	22	22	29.17				
12 Person Pass Van	30	40	10	70	60	10	20	30	33.75				
Pickup Truck	63	63	63	63	63	63	67	67	63 54				
SUV	100	100	100	100	100	100	100	100	100				
Average	59	59	56	58	54	50	56	58	56.22				



See utilization by specific vehicle.

This vehicle is used nearly 100% of the time!



This vehicle is used less than 40% of the time!



60+ customizable fleet reports

Dozens of standard reports can be customized to meet the needs of your organization.

Fleet Usage & Vehicle Status Reports

Fleet Summary & Vehicle Usage Reports Motor Pool & Asset Utilization Reports Aging By Miles & Time Reports

Asset & Risk Reports

Asset Summary & Detail Reports Accident Summary Report Accident Detail Report

Risk & Accident Management Reports

Incident Summary & Details Reports Loss Run Report

Maintenance, Parts & Fuel Reports

Maintenance Costs, Tasks & Schedules Work Order Billing & Parts Reports Fuel Summary & Details Reports Mileage-Fuel Cost Report

User Reports

User & Driver Reports Department Summary Report **Human Resources Report**

Reservation Reports

Reservations & Usage Reports Billing Reports Missing Mileage Report Late Return & Cancellation Reports



Return on Investment

Where can you save? (e.g., passenger vehicle)

- Lease or depreciation costs
- Maintenance
- Parking space
- Insurance
- Tags, registration & related costs
- Administrative time
- Generating reports
- Responding to audits

info@agilefleet.com



Return on Investment

Over 5 years, this client* saves more than \$500K and ROI of 330%!


Source of Savings	Year 1	Year 2	Year 3	Year 4	Year 5
Savings from Assigned Vehicles:	\$81,675	\$91,575	\$124,575	\$108,075	\$102,300
Savings from Shared Vehicles:	\$22,275	\$24,975	\$33,975	\$29,475	\$27,900
Savings from Labor:	\$6,365	\$13,437	\$20,509	\$21,923	\$21,923
Total Annual Savings:	\$110,315	\$129,987	\$179,059	\$159,473	\$152,123
Cumulative Total Savings:	\$110,315	\$240,302	\$419,360	\$578,834	\$730,957
Cumulative Estimated Fleet System Cost:	\$55,823	\$81,574	\$109,128	\$138,611	\$170,158
Total Net Savings:	\$54,492	\$158,728	\$310,232	\$440,223	\$560,799
	Year 1	Year 2	Year 3	Year 4	Year 5
Total Net Savings:	\$54,492	\$158,728	\$310,232	\$440,223	\$560,799
Cumulative Estimated Fleet System Cost:	\$55,823	\$81,574	\$109,128	\$138,611	\$170,158
Return On Investment	98%	195%	284%	318%	330%

^{*}Based on actual customer.



O9. Case Studies





- 3,500 users
- 2 motor pool locations
- Eliminated paper processes
- Reduced from 220 vehicles to ~150
- Saves \$250K/year

www.agilefleet.com

Success Stories



- 2,000 users
- 400+ requests for vehicles/day
- Eliminated 8% of fleet
- Saved \$800k over 5 yrs.
- **Cut personal vehicle expenses by 50%**
- Now has data to make decisions



- Manages 30 sites from one central location
- 6,000+ users, 110 vehicle requests/day
- Eliminated 30% of assigned vehicles
- Made composition changes based on usage data
- **Cut personal vehicle expenses** significantly



info@agilefleet.com



Our Core Values



Strong **Partnerships**

Building and maintaining strong partnerships is the foundation of our success.

Initiative

We take responsibility for our roles. We're proactive and we think outside the box.

Approachability

We are friendly, unpretentious, and welcoming.

Integrity

We are trustworthy, fair, and ethical, and we expect the same from our colleagues, clients, and partners.

Flexibility

We are Agile. We happily adapt to changing priorities and conditions to achieve success.



How We Succeed Together



THE AGILE FLEET WAY™



DISCOVERY

Learn about your fleet, challenges, goals, and culture

- Open discussion
- · Review of fleet challenges, reports and audits, mandates, timelines, constraints, decision-making process, etc.
- · Demo of solution



FITNESS

Mutual determination that we are a good "fit" for each other

- · Identify functional and technical needs
- · Check our references
- Analyze ROI
- Share Core Values
- · Meet our president



PARTNERSHIP

Work together to formalize the relationship

- Comprehensive Investment Summary
- · 5-year fixed-fee budget
- · IT/security review, as needed
- · Select procurement vehicle (e.g., direct purchase, GSA, Sourcewell, etc.)



MOBILIZATION

Get it done: It's easy!

- · Kick-off meeting
- System setup
- · Software in 3-10 weeks
- Hardware in +4 weeks
- Training
- Go-live
- Continue to refine business practices



SUCCESS

Succeeding Together

- Industry-leading client support
- Open dialog
- · Quantifiable results
- · On-going education: webinars, user group, sharing



2 - 4 Weeks

1 - 2 Weeks

6 - 14 Weeks

1 - 20+ Years

AGILE FLEET'S CORE VALUES: STRONG PARTNERSHIPS ● INITIATIVE ● APPROACHABILITY ● INTEGRITY ● FLEXIBILITY



Thank You



Scott Farmerie 571-498-7555 x 505 <u>sfarmerie@AgileFleet.com</u> or <u>Sales@AgileFleet.com</u>



Agile Fleet President Ed Smith 571-498-7555 x 501 esmith@AgileFleet.com

- ✓ We offer COVID-19 Fleet Strategy Sessions.
- ✓ Let us give you a custom demo based on your needs.
- ✓ Call or email for more information or client references!

info@agilefleet.com

Sales@AgileFleet.com 571-498-7555 x1

Visit us at www.AgileFleet.com

