

FLEETCOMMANDER VERSION 5.08 OVERVIEW 11/17/2021

FLEETCOMMANDER V5.08 OVERVIEW




Agenda

- Introductions
- Webinar meeting tips and etiquette
- V5.08 New product features and updates
- Release schedule
- Q&A session

INTRODUCTIONS





Joe Poznick Sr. Director, Client Success Ian Wade Technical Support manager

WEBINAR MEETING TIPS AND ETIQUETTE



- Only use your computer audio or your phone audio. Don't use both.
- Please mute yourselves
- Using your video camera is optional
- When asking a question or making a comment:
 - \checkmark Use the chat window
 - \checkmark Please tell us your first name and the name of your organization
- This meeting will be recorded
- The recording and PPT will be available for download

ASKING QUESTIONS



Please use the chat window to ask a question

GoTo Meeting	•	××								
Talking:										
Q	Ģ									
Audio 🗸	Screen 🕨	Webcam 🕨								
		-■■ ?								
 Computer audio Phone call No audio Microphone Array (Realtek Audio) 										
	MW (Intel(R) Disp	-								
Troubleshootir	ig	Sound Check								
> Attende	ees: 2 of 151	(max)								
> Chat										

ASKING QUESTIONS



Please type your question in the chat window

Talking: Audio V Screen V Webcam V Audio Computer audio Phone call No audio Microphone Array (Realtek Audio) V Microphone Array (Realtek Audio) V PXL2430MW (Intel(R) Display Audio) V Troubleshooting Sound Check Attendees: 2 of 151 (max) Chat Type in a question To: Everyone Send	🗱 GoTo Meetin	g 🕶	□ ×_ X
Audio Screen Webcam Image: Computer audio Image: Computer audio Image: Computer audio Image: Phone call No audio Image: Microphone Array (Realtek Audio) Image: Computer audio Image: PXL2430MW (Intel(R) Display Audio) Image: PXL2430MW Image: PXL2430MW Image: PXL2430MW Image: PXL2430MW Image: PXL2430MW Image: PXL2430MW Image: PXL2430MW Image: PXL2430MW Im	Talking:		
 Computer audio Phone call No audio Microphone Array (Realtek Audio) Microphone Array (Realtek Audio) Microphone Array (Realtek Audio) PXL2430MW (Intel(R) Display Audio) Troubleshooting Sound Check Attendees: 2 of 151 (max) Chat Type in a question 	V	Ţ	
 Phone call No audio Microphone Array (Realtek Audio) Microphone Array (Realtek Audio) PXL2430MW (Intel(R) Display Audio) PXL2430MW (Intel(R) Display Audio) Troubleshooting Sound Check Attendees: 2 of 151 (max) Chat ? 	Audio 🗸	Screen 🕨	Webcam 🕨
 Phone call No audio Microphone Array (Realtek Audio) Microphone Array (Realtek Audio) PXL2430MW (Intel(R) Display Audio) PXL2430MW (Intel(R) Display Audio) Troubleshooting Sound Check Attendees: 2 of 151 (max) Chat ? 			
Chat?Type in a question	الله من المحالي المحالي المحالي المحالي المحالي المحالي المحالي	Phone call No audio none Array (Realted	Audio) 🗸
? Type in a question	> Attenc	lees: 2 of 151	(max)
Type in a question	∽ Chat		
	Ξ		?
To: Everyone V Send	Type in a q	uestion	
	To: Everyone		✓ Send

V5.08 NEW PRODUCT FEATURES





V5.08 NEW PRODUCT FEATURES



F FLEETCOMMANDER

FleetCommander v5.08 delivers several new features designed to simplify, streamline and improve the efficiency of your operation.

These include:

- Improved Late Pickup and Return reminders
- Self Registration of RFID cards at a Kiosk
- Auto Assign functional changes
- Maintenance notification tool Users added to Task Selection
- Kioware for Windows transition
- Kioware for Windows RFID settings
- Kiosk Comments Email
- Asset Data Dump report new fields added.

V5.08 NEW PRODUCT FEATURES





v5.08 features continued:

- Improved Kiosk and Key Control FleetCommander setup
 - FleetCommander and FleetCommander Kiosk application changes
 - FleetCommander and FleetCommander Kiosk URL changes
- Application updates and improvements
 - Code fixes and error handling
 - Under the cover changes



LATE PICKUP AND RETURN REMINDER AUTOMATION

EMAIL NOTIFICATION RESERVATION CHANGES



New Feature!

- What: Improvements to Site Settings>Reservation Tab
 - CC Admin late-pickup reminders
 - CC Supervisor late pick-up reminders
- Settings allow Cost center Admin and Driver's Supervisor to be copied on Late Pickup along with Late return reminders
- Where: Configure>Site Settings>Reservation tab

General	Reservations	Users	Vehicles	Layout	Locations	Kiosks	Billing R
			Willar	d Lobby	Site Settin	gs - Res	ervation
GENERAL	SETTINGS CUSTO	M FIELDS	MOBILE/AP	I DISPATCH	1		
Reserv	vation Settings						
~~~~~	~~~~~~~~~~~~~~~~~~~~~~~~~~~~~~~~~~~~~~~	$\sim\sim\sim\sim$	~~~~~~~~~~~~~~~~~~~~~~~~~~~~~~~~~~~~~~~	$\sim$	~~~~~~~~~~~~~~~~~~~~~~~~~~~~~~~~~~~~~~	~~~~~~~~~~~~~~~~~~~~~~~~~~~~~~~~~~~~~~~	 
Autom	ation						
Daily F	Rental						
Enable	upcoming reservation	on reminde	ers 🗌 1	?			
	late-pickup reminde	rs					
Enable							
Enable CC Adn	late-pickup reminde nin late-pickup remi	nders	_				
Enable CC Adn CC Sup	late-pickup reminde nin late-pickup remi ervisor late-pickup r	nders reminders					
Enable CC Adn CC Sup	late-pickup reminde nin late-pickup remi	nders reminders					
Enable CC Adn CC Sup Enable	late-pickup reminde nin late-pickup remi ervisor late-pickup r	nders reminders rs					
Enable CC Adn CC Sup Enable CC Adn	late-pickup reminde nin late-pickup remi ervisor late-pickup r late-return reminde	nders reminders rs nders					
Enable CC Adn CC Sup Enable CC Adn CC Sup	late-pickup reminde nin late-pickup remi ervisor late-pickup i late-return reminde nin late-return remin	nders reminders rs nders reminders					

#### **EMAIL ADDRESS NOTIFICATION CHANGES-PHASE 1**

#### **New Feature!**

- What: Improvement to email API to eliminate email white-list requirements.
- Starting in v5.08, all reservation related emails will originate from a new email address <u>notifications@agilefleetcommander.com.</u>
- Email replies for notifications are sent to the configured Site Admin or Enterprise Admin depending on the email type.
- V5.08 rollout enables the notifications email address. DO NOT CHANGE THIS SETTING in FleetCommander.
- The next scheduled FleetCommander release will finalize the implementation of new email capabilities.
- Where: Configure>Enterprise Settings>Advanced tab

cinal settings	
Email Component:	SendGrid Email API
SMTP Server:	localhost
SMTP SendUsing:	cdoSendUsingPort 🗸
SMTP ServerPort:	587
SMTP ConnectionTimeout:	60
SMTP Authenticate:	cdoBasic 🗸
SMTP Username:	
SMTP Password:	
SMTP Enable TLS:	
SMTP TLS Version:	
From Address Override:	
Default From Address:	notifications@agilefleetcommander.com
Email Service API Key:	£
Miscellaneous	



#### **AUTO ASSIGN RESERVATION CHANGES**



#### **New Feature!**

- What: Improve handling of requests when vehicle were not available
- Changes to Auto Assign process include
  - Allow cancel and submit for manual assignment
  - Allow cancel and make similar

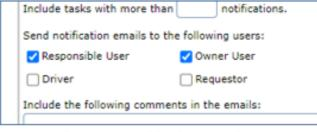
Daily Rental	
Eligible for Manual-Assign?	○ Yes
Users making a reservation can:	not see available vehicles.
Eligible for Auto-Assign?	● Yes ○ No (This site allows a vehicle to be automatically assigned to a reservation of an eligible user.)
When No Vehicles are Available for Auto- Assign, Users Can:	cancel the request or cancel it and make a similar request. $\checkmark$
Eligible for Automatic Approval?	● Yes ○ No (This site allows automatic approval of reservations for eligible users.)
Reservation Request	Do not allow reservations to last more than 200 hours.

- Configurable by Usage Type
- Where: Configure>Site Settings>Reservation tab

# New Feature!

**IMPROVED MAINTENANCE NOTIFICATIONS** 

- What– Users were not included in Task selection
- Changes to Maintenance Notification Tool notifications.
- Driver, Requestor, Owner user and responsible user have been added as columns on the Task Selection interface
- Where: Tools>Send Email>Maintenance
   Notification Tool



#### Figure 2 - Maintenance Notification Tool Filters: Select Users

Select All	Cancel Send Message														
Selected	Asset Name	Last Hileage	Task Name	Due/Near Due	Last p Miles	erformed Date	Next Miles	perform Date	Provider	Work Order	Priority	Driver	Requestor	Owner User	Responsible User
	Windstar- 160	49622	Balance Tires	Due	49,015	05/13/2020	52,065	(L) 11/09/2020	Garage	None		Monroe, James (jmonroe)	Monroe, James (jmonroe)	DeLarge, Alex (adelarge)	Cejko, Hypolit (cejko_h)
	Windstar- 160	49622	Oil Change	Due	49,515	06/05/2020	53,015	(L) 09/03/2020	Garage	None		Monroe, James (jmonroe)	Monroe, James (jmonroe)	DeLarge, Alex (adelarge)	Cejko, Hypoli (cejko_h)
	Windstar- 160	49622	Tag Renewal	Due	49,015	04/28/2020	1,049,014	(L) 04/28/2021	Department of Motor Vehicles	None		Monroe, James (jmonroe)	Honroe, James (jmonroe)	DeLarge, Alex (adelarge)	Cejko, Hypolit (cejko_h)







#### **Important New Features and changes!**

- Streamlined FleetCommander site setup
- Consolidation of Kiosk directory into the main FleetCommander directory
- WHY Kioware changes are required
- Kioware Classic uses Internet Explorer, and it is schedule for end of life in early 2022.
- This change transitions the Kiosk from Kioware Classic to Kioware for Windows, Chrome based.

**OPTIONS** to Implement the change

- Agile Fleet provides two options for you.
  - 1. You can reconfigure your existing Kiosk by deinstalling Kioware Classic and, install and configuring Kioware for Windows
  - 2. Agile Fleet will provide replacement Kiosks at a discount if you want to upgrade your existing kiosk. This may be a viable option for Kiosks four years or older.



#### **Important New Features and changes!**

- Streamlined FleetCommander site setup
- Consolidation of Kiosk directory into the main FleetCommander directory
- IMPORTANT Kioware Changes

•

- Kioware is transitioning from Kioware Classic to Kioware for Windows (Chrome) This is a MANDATORY change
- The change requires installation of Kioware for Windows and transferring your existing license
- The change MUST be performed on each Kiosk
- Depending on your Kiosk configuration, remote or on-site action IS required
- The change must be performed by January 31, 2022, to ensure uninterrupted use.
- The change takes about 60 minutes
- Changes MUST be scheduled with Agile FleetCommander Support in <u>ADVANCE</u> to assist you with the changes.



#### **IMPORTANT Kioware Changes continued.**

Impacted items:

٠

- The URLs for the **Start Page**, **Attract Screens**, and the **Post** for the RFID reader will need to be changed in the new **Kioware Config Tool** on the kiosk.
- Agile-hosted clients will be provided instructions on how you can make these changes themselves.
- · Agile FleetCommander Support will be available for assistance, advance reservation required..
- Agile Fleet has created a site URL redirect that will be in place for at least 90 days to provide time to reconfigure the URLs.
- Clients who self-host FleetCommander will be given detailed installation instructions on the necessary changes when they deploy v5.08.
- Agile-hosted clients with custom authentication may require other changes based on their authentication configuration.
- Each Kiosk requires up to 60 minutes to change.



#### **IMPORTANT Kioware Changes continued.**

#### WHY?

- Required changes due to Internet Explorer end of life
- Transition from Kioware Classic to Kioware for Windows

#### OPTIONS

- You can reconfigure your existing Kiosk
- Agile Fleet will offer replacement Kiosks at a discount if you want to upgrade your existing kiosk

#### **SELF REGISTER RFID CARDS AT THE KIOSK**



#### **New Feature!**

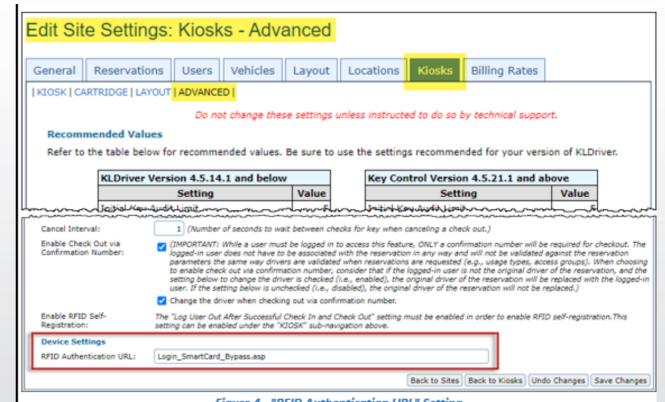
**Prerequisite:** Requires Kioware for **Windows** NOT Kioware Classic

Problem: RFID cards required a separate registration process.

This new feature applies to kiosks utilizing an RFID reader and are running **Kioware for Windows**, <u>not</u> **Kioware Classic**.

Configuring an RFID reader for **Kioware for Windows** will be different than for Kioware Classic and outlined during the Kioware for Windows Transition

As part of this transition process, the **RFID Authentication URL** setting has been added to the bottom of the kiosk's **Advanced** sub-navigation interface (**Configure** > **Site Settings** > **Kiosks** tab > **Advanced**)



#### Figure 4 - "RFID Authentication URL" Setting

The value for this field will be populated with Login_SmartCard_Bypass.asp for existing kiosks.

*Nothing further is required. Only update this field if instructed to do so by FleetCommander



#### **APPLICATION UPDATES AND IMPROVEMENTS**



FleetCommander v5.08 includes the following fixes and enhancements

- Reservation > Files Tab: Resolved issue where the reservation's Files tab was inaccessible when the
  reservation was accessed via the Manage Fleet interface.
- Grab & Go: Resolved issue where new usage types were not showing in the dropdown when making a Grab & Go reservation.
- Asset Data Dump Report: Acquisition Date and Fuel Type from the asset profile have been added to the output.
  - Acquisition Date is found under the Availability section on the asset's Profile tab.
  - **Fuel Type** is found on the asset's Spec tab.
- Images & Files: Divided into Public and Restricted Content
  - Public content will be uploaded and stored on a new Tools interface: Content Manager.
  - Restricted content will be uploaded and stored on the existing Documents interface under Tools.

#### **APPLICATION UPDATES AND IMPROVEMENTS**



FleetCommander v5.08 includes the following enhancements

- Continued work migrating to the latest .NET framework
- Updated interfaces in FleetCommander Configuration areas
  - ✓ Configure > Enterprise Settings
  - ✓ Configure > Site Settings
  - ✓ Configure > Holidays and States
  - Configure > User > Accounts and Departments
  - ✓ Configure > Vehicles > Types, Inspection, and Prep Plans
  - ✓ Configure > Maintenance > Parts, Tasks, maintenance Plans, Parts Markup Schedules
  - ✓ Configure > **Providers**
  - ✓ Configure > Time Zones
  - ✓ Reports > Maintenance > Inventory Audit Log
- The newly upgraded interfaces have a slightly different look, but their functionality remains the same.



- ✓ Agile Hosted scheduled rollout to begin late November
- ✓ Self Hosted to begin early January
  - Email notification in advance of package release to Agile Support portal



#### QUESTIONS



#### www.AgileFleet.com



